

DATA SPOTLIGHT: NEW TRENDS, REPORTS, AND TOOLS

Staci Hoff, Ph.D., Research Director, WTSC

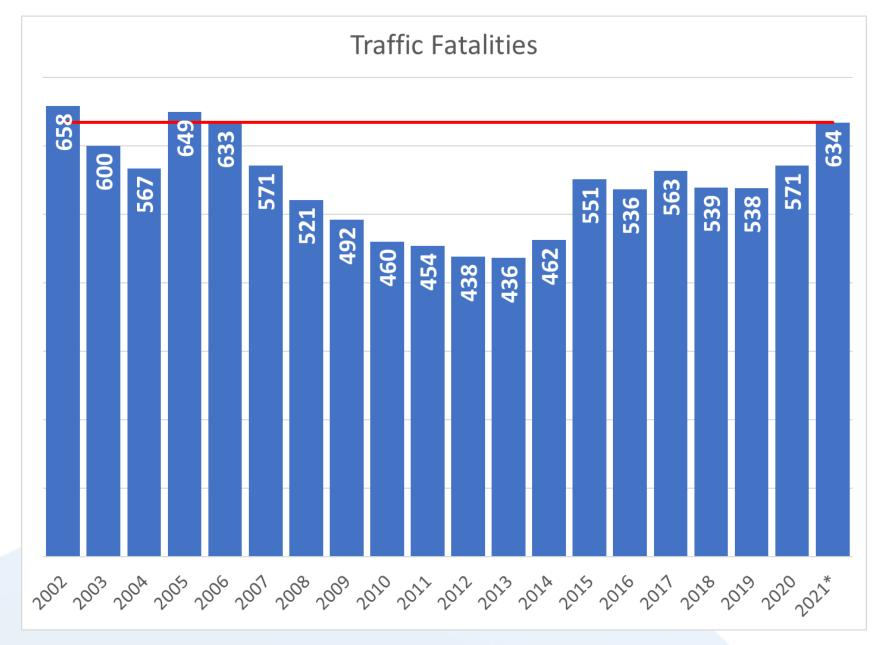
Max Roberts, Ph.D., Research Associate, WTSC

Commissioner's Meeting, January 2022

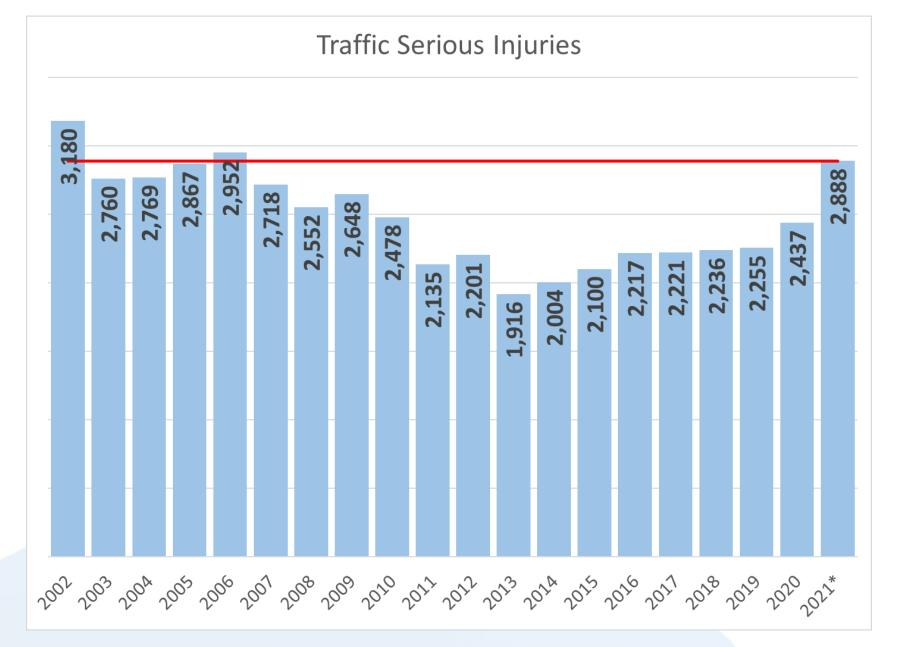
January 20, 2022







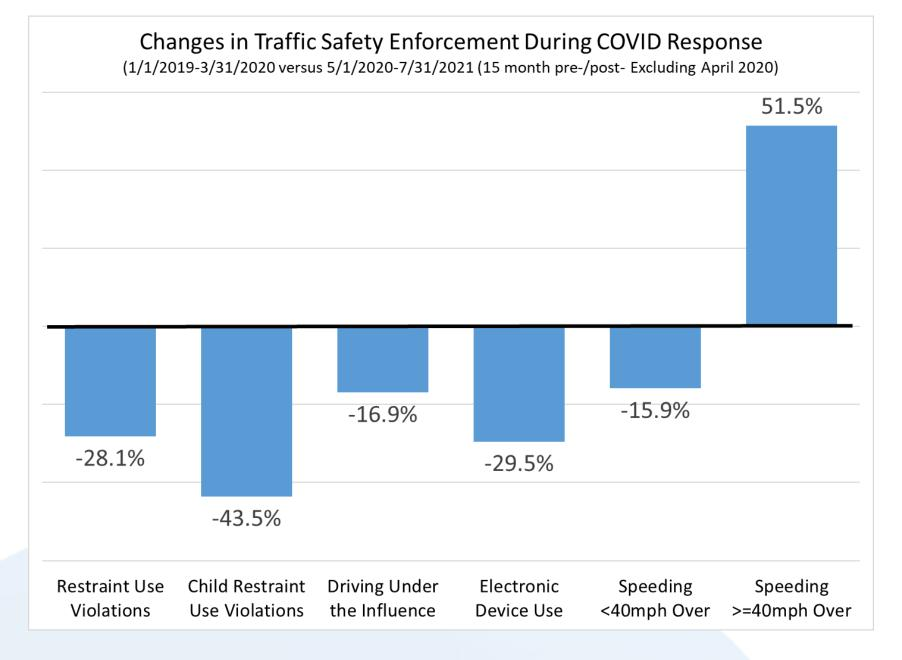






Traffic Safety Enforcement has declined



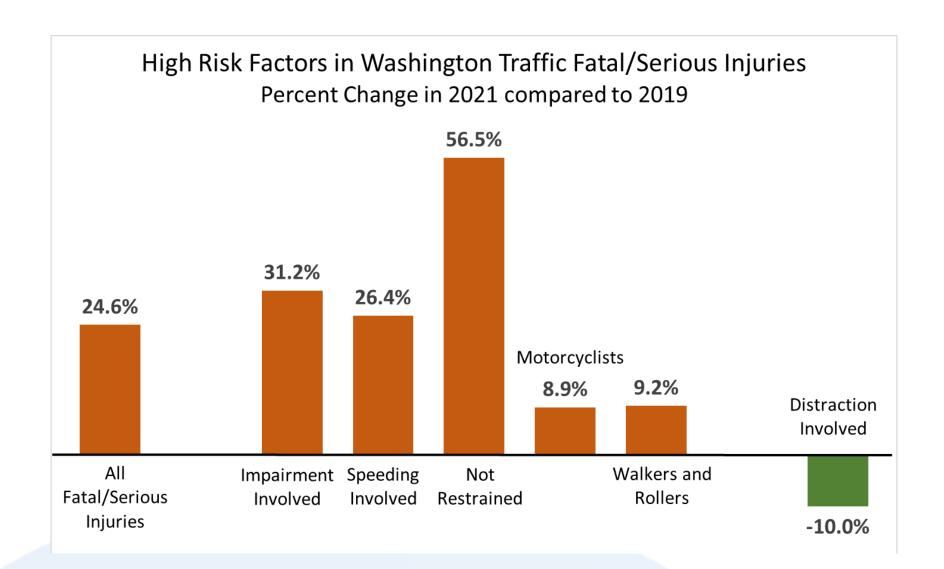




Traffic Safety Enforcement has declined

High risk behaviors are on the rise (impaired driving, high speeds, safety restraint use)





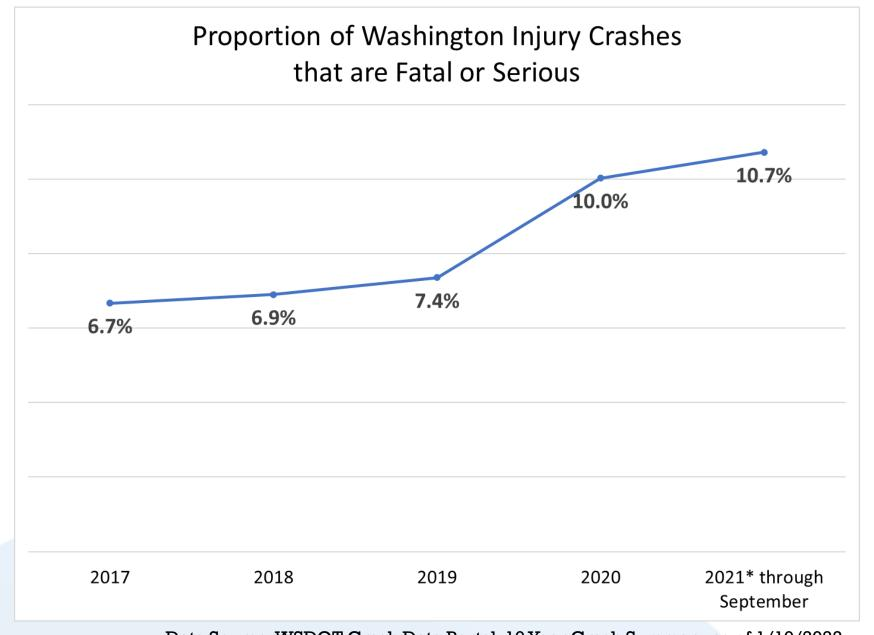


Traffic Safety Enforcement has declined

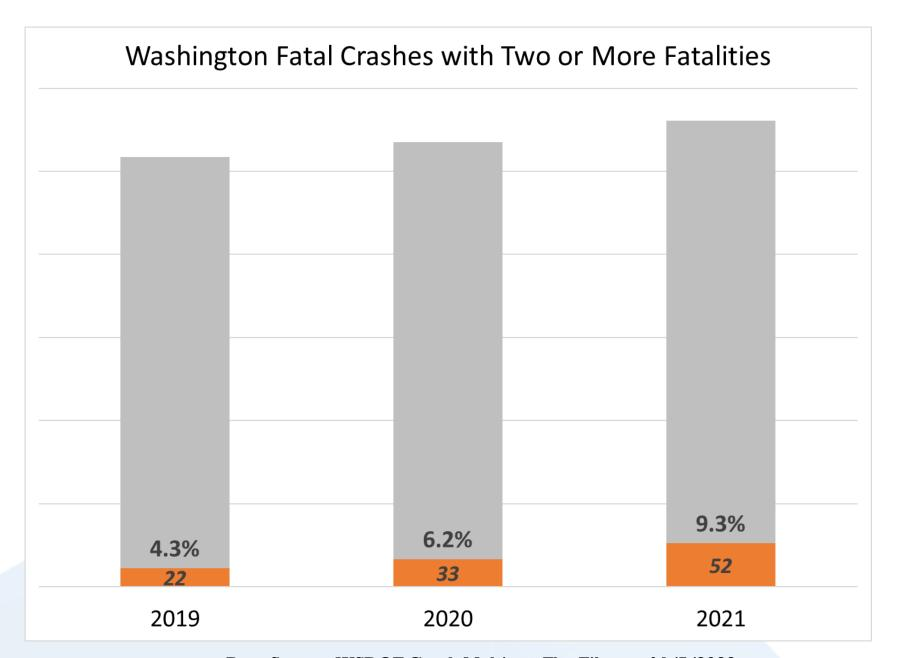
High risk behaviors are on the rise (impaired driving, high speeds, safety restraint use)

Crashes are more severe and there are more fatalities per crash (more vehicles/persons involved)











Traffic Safety Enforcement has declined

High risk behaviors are on the rise (impaired driving, high speeds, safety restraint use)

Crashes are more severe and there are more fatalities per crash (more vehicles/persons involved)

Vulnerable road user deaths continue to rise to record-breaking numbers



Washington Pedestrian Fatalities





Washington Pedestrian Serious Injuries

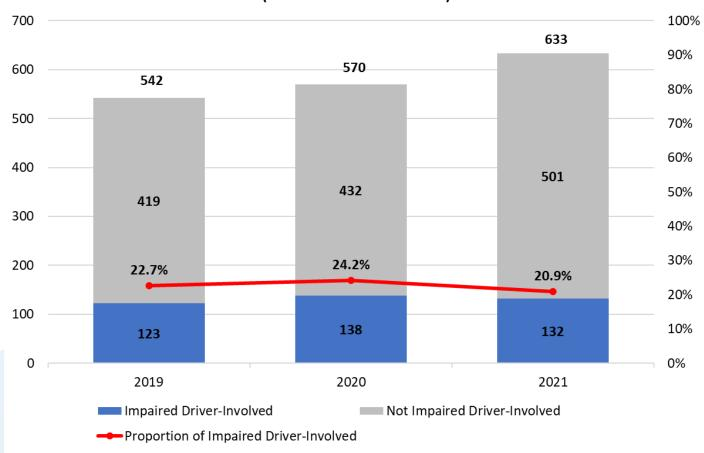




IMPAIRMENT-INVOLVED FATALITIES AND SERIOUS INJURIES

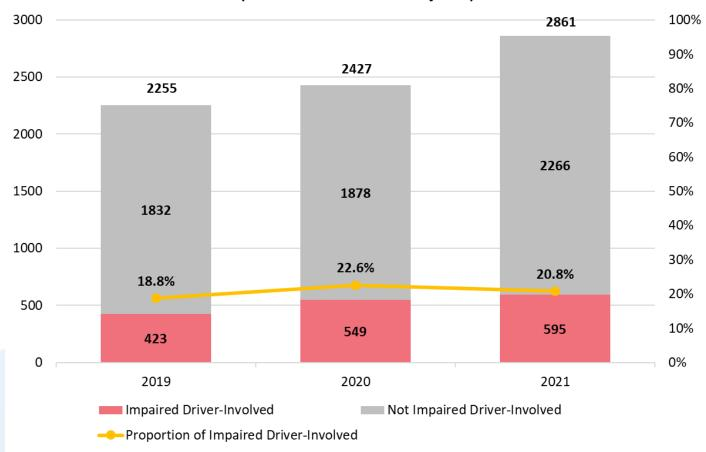


Number and Proportion of Officer-Reported Impaired Driver-Involved Fatalities (Percent of Total Fatalities)





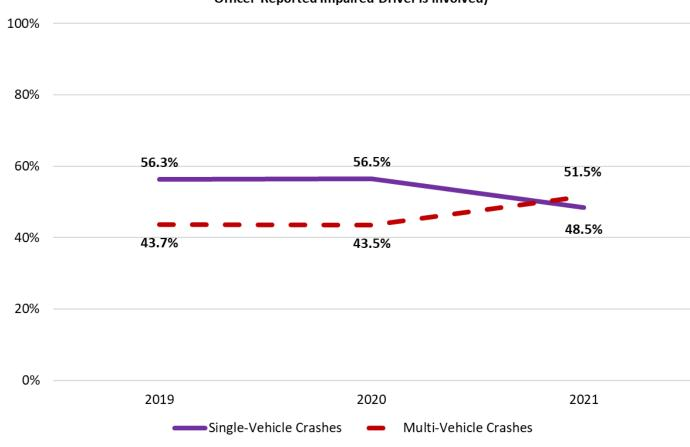
Number and Proportion of Officer-Reported Impaired Driver-Involved Serious Injuries (Percent of Total Serious Injuries)





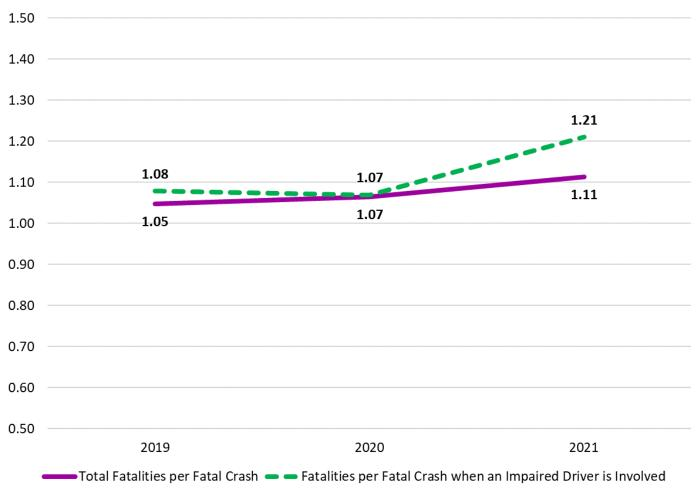
Proportion of Single- and Multi-Vehicle Fatal and Serious Crashes when an Officer-Reported Impaired Driver is involved

(Percent of Total Fatal and Serious Crashes when an Officer-Reported Impaired Driver is involved)



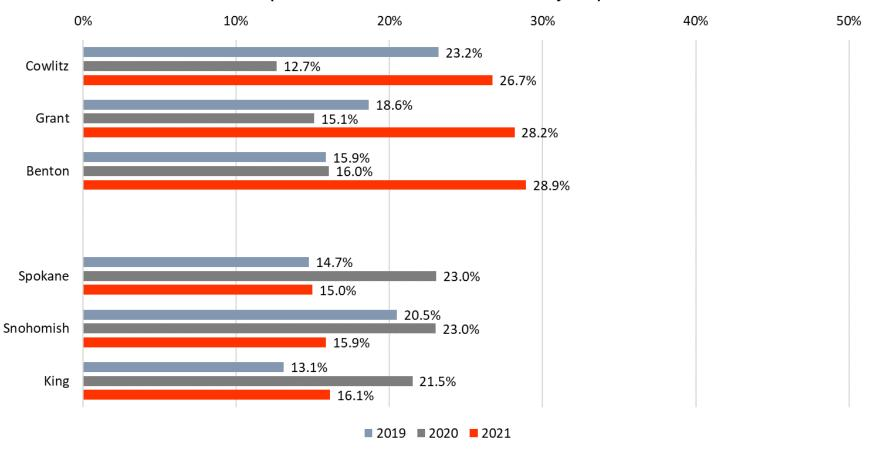


Average Fatalities per Fatal Crash





Proportion of Officer-Reported Impaired Driver-Involved Fatalities and Serious Injuries by County* (Percent of Total Fatalities and Serious Injuries)



*Minimum 20 Fatalities and Serious Injuries in 2021

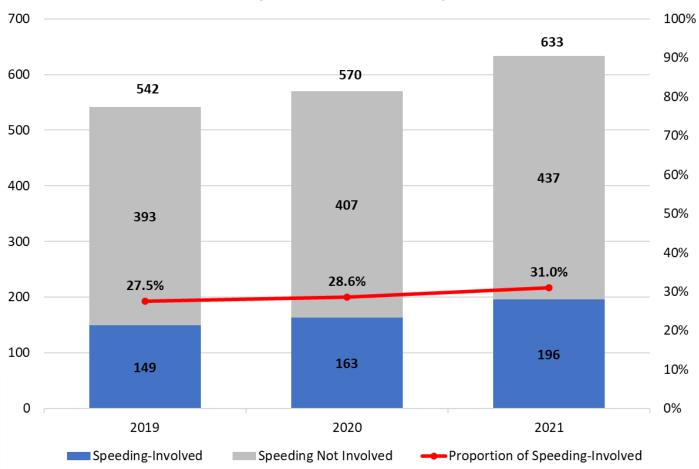
Data source: Washington State Department of Transportation, Officer Reported Impairment



SPEEDING-INVOLVED FATALITIES AND SERIOUS INJURIES



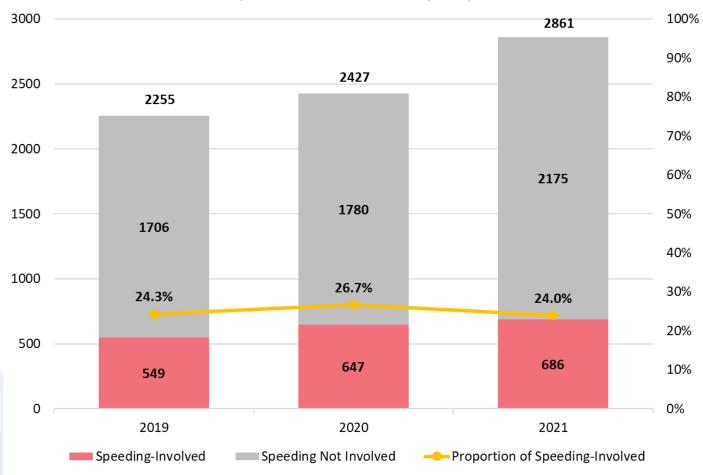
Number and Proportion of Speeding-Involved Fatalities (Percent of Total Fatalities)



Data source: Washington State Department of Transportation



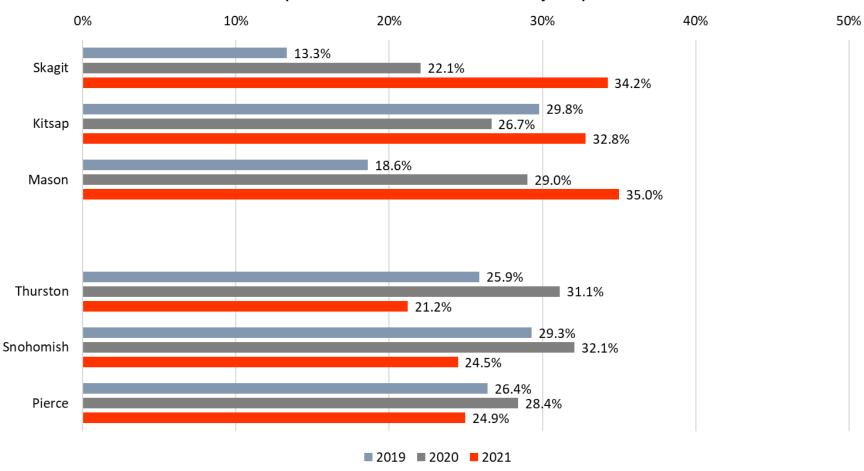
Number and Proportion of Speeding-Involved Serious Injuries (Percent of Total Serious Injuries)



Data source: Washington State Department of Transportation



Proportion of Speeding-Involved Fatalities and Serious Injuries by County* (Percent of Total Fatalities Serious Injuries)



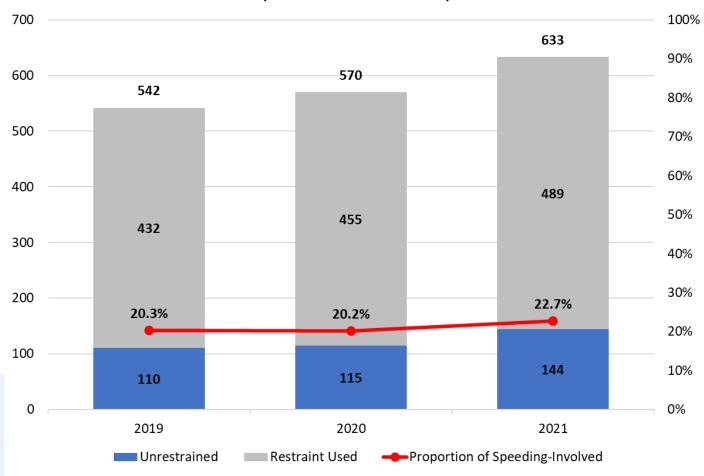
^{*} Minimum of 20 Fatalities and Serious Injuries in 2021 Data source: Washington State Department of Transportation



UNRESTRAINED FATALITIES AND SERIOUS INJURIES



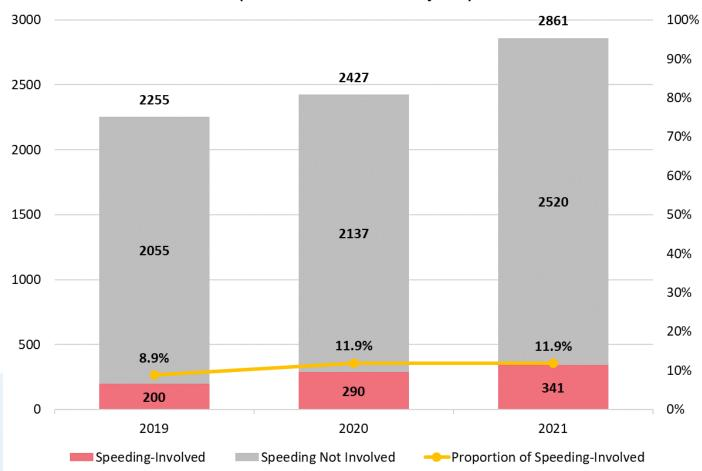
Number and Proportion of Unrestrained Fatalities (Percent of Total Fatalities)



Data source: Washington State Department of Transportation



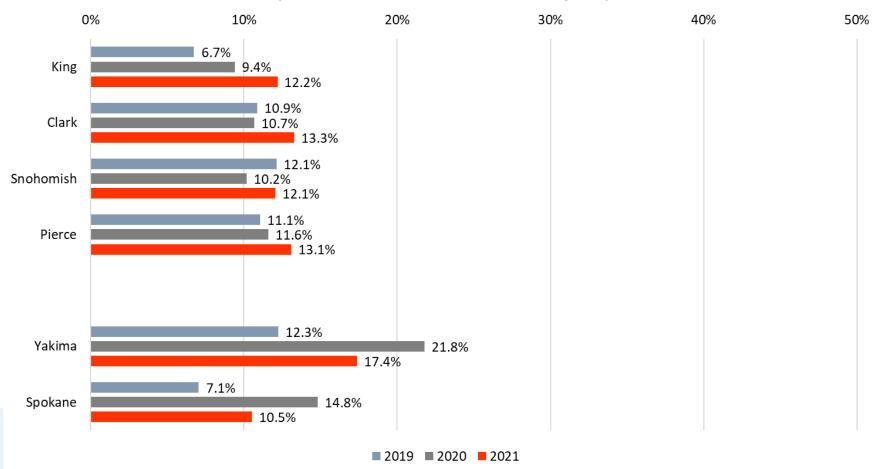
Number and Proportion Unrestrained Serious Injuries (Percent of Total Serious Injuries)



Data source: Washington State Department of Transportation



Proportion of Unrestrained Fatalities and Serious Injuries by County* (Percent of Total Fatalities and Serious Injuries)



^{*} Minimum of 20 Fatalities and Serious Injuries in 2021 Data source: Washington State Department of Transportation



RESEARCH PRODUCTS

https://wtsc.wa.gov/research-data/traffic-safety-reports/







THE COMMISSION | MEETINGS/EVENTS | NEWS | CONTACT US Q

Traffic Safety In-Depths & Reports

Overview Traffic Safety Reports Crash Data Dashboards

Request Fatal Crash Data



Impairment

Post-DUI Driver Crash Risk

A two-page summary of a literature review followed by individual article/source summaries Published June 2019

Cannabis Involvement Among Drivers in Fatal Crashes

A two-page brief summarizing data from 2010 to present (updated as final data is released). Published February 2021

Marijuana Use, Alcohol Use, and Driving in Washington State: Emerging Issues with Poly-Drug Use on Washington

An in-depth report analyzing linked fatal crash and toxicology data 2008-2016, 2014-2015 roadside surveys, and self-report

Published May 2019



RESEARCH PRODUCTS IN 2021

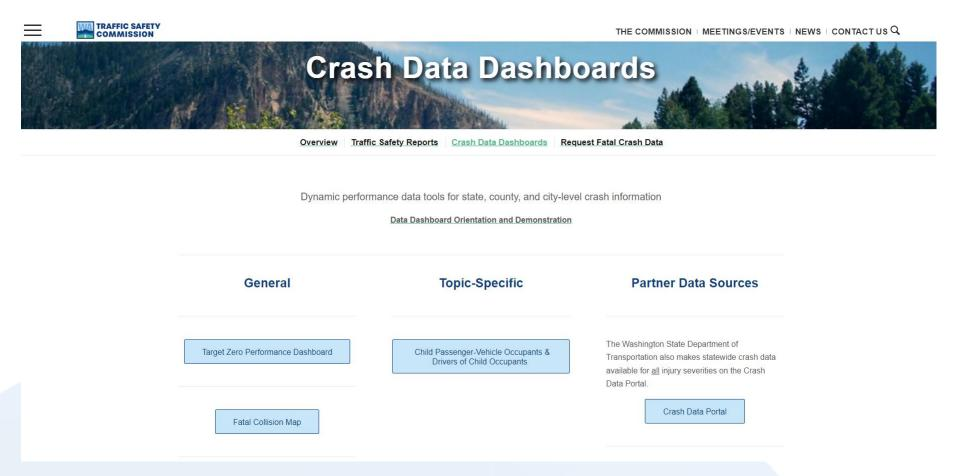
- Seatbelt Use in Washington State 2020, January 2021
- Cannabis Involvement among Drivers in Fatal Crashes, February 2021
- Executive Summary: Perceptions of DREs and DRE Evidence, February 2021
- Perceptions of DREs and DRE Evidence: A Qualitative Analysis of the Police, Prosecution, and Defense, February 2021
- Distracted Driving in Washington State During COVID-19: 2020
 Observation Survey, Enforcement, and Crashes, March 2021
- American Indian/Alaska Native (AIAN) Traffic Deaths, April 2021
- DREs and Case Outcomes: A Case Study Examination of the Role of DRE Evaluations and Involvement in Spokane, Washington, July 2021
- Executive Summary: DREs and Case Outcomes, September 2021
- Unlicensed Drivers on Washington Roads, October 2021
- Distracted Driver Observation survey result, December 2021





DATA TOOLS & DATA DASHBOARD DEMONSTRATION

Data Dashboards – https://wtsc.wa.gov/research-data/dashboards/





Thank You

Staci Hoff, Ph.D., Research Director, WTSC shoff@wtsc.wa.gov

Max Roberts, Ph.D., Research Associate, WTSC mroberts@wtsc.wa.gov

